Unit 1 Hello



FEATURES

10 People

People from National Geographic

12 People and places

Photos from National Geographic

14 Phone calls from New York

Phone calls from New York

16 My top ten photos

A video about National Geographic photos

- 1 ▶1 Look at the photo. Listen and read. Hello! I'm David.
- 2 1 Listen and repeat.
- **3** Say your name.

 Hello! I'm _____.
- **4** Work in pairs.

Hello! I'm Dani.

Hello! I'm Lee.

1a People

Listening

1 2 Listen and read.

1

D: Hello. I'm David.

M: Hi. I'm Mireya.

D: Mireya Mayor?

M: Yes.

2

D: Hi! I'm David Doubilet.

M: Hello.

D: Oh! You're Mireya!

M: Yes. I'm Mireya Mayor.

3

D: Hello. I'm David Doubilet.

M: I'm Mireya.

D: Mireya?

M: Yes. M-I-R-E-Y-A.

D: Hi. Nice to meet you.

NATIONAL GEOGRAPHIC PEOPLE





Vocabulary the alphabet


2 \(\bigsize\) Listen and repeat.

Aa	Bb	Cc	Dd	Ee	Ff	Gg
Hh	li	Jj	Kk	Ll	Mm	Nn
Oo	Рр	Qq	Rr	Ss	Tt	Uu
Vv	Ww	Xx	Υy	Zz		

3 \sum_4 Say the letters. Listen. Write the letters.

Α	В	F	ı	0	Q	R
Н	С	L				
	D					
	D					
			I			
		I				

4 5 Listen and repeat.













5 Work in pairs.

Student A: Say the letters. Student B: Say the word.

C-H-A-I-R

chair

ves

6 \(\) 6 Listen. Write the names.

1	
2	
3	
4	

7 Work in pairs.

Student A: Spell your name. Student B: Write the name.

Grammar be: I + am, you

+ are

▶ BE: I + AM, YOU + ARE

I'm	Alex.
You're	Mireya.

(I'm = I am, You're = You are)

Now look at page 158.

8 Write *I* or *You*.

S: Hello.	m Sandra.
K: Hi!	
S: Oh!	're Kim!
K: Yes.	'm Kim Smith

Speaking _my life

9 7 Listen and read. Speak to other students.

Hi, I'm Carlos.

Hello. I'm Sonia. Nice to meet you, Carlos.

Nice to meet you, Sonia.

1b People and places

PEOPLE AND PLACES





Reading

- 1 **B** Read and listen.
- **2** Write the words in the table.

	Photo 1	Photo 2
Name	Katya	
Country		
Nationality		South African

Vocabulary countries and nationalities

3 ▶9 Write the words in the table. Listen and check.

Egyptian Mexico Spanish the United States

	Country	Nationality
1	Brazil	Brazilian
2	Egypt	
3	Italy	Italian
4		Mexican
5	Russia	Russian
6	South Africa	South African
7	Spain	
8	the United Kingdom	British
9		American
10	Vietnam	Vietnamese

4 Pronunciation word stress

▶ 10 Listen and repeat the countries. Copy the stress.

• • Brazil



Grammar be: he/she/it + is

(He's, She's, It's = He is, She is, It is)

Now look at page 158.

5 Look at the photos. Write *He is, She is* or *It is*.









1	Tran is from Ha	noi.	in
	Vietnam.	Vietnames	se.
2	Juan is from Sev	ille.	in
	Spain.	Spanish.	
3	Krishnan is fron	n Chicago	
	in the United Sta	ates.	
	American.		
4	Marina is from I	Milan.	in
	Italy.	Italian.	

6 Write the information. Show your partner.

	You
Name	
Place	
Country	
Nationality	

7 Tell the class about your partner.

This is Kira. She's from France. She's French.

Vocabulary numbers 1–10

8 ≥ 11 Write the numbers (1–10). Listen and repeat.

0 zero	four	eight
one	five	nine
two	six	ten
three	seven	

9 \(\sum_{12}\) Look at the table in Exercise 3. Listen. Say the country.

'seven' Spain

10 Look at the table in Exercise 3. Listen. Say the number.


> 'Spain' seven

Speaking _my life

11 Nork in pairs. Do the quiz. Listen and check.

Baseball is Russian.

False. It's American.



12 Work in pairs. Write an 'Around the world' quiz. Write four sentences. Test the class.

1c Phone calls from New York

Reading

- **1** Read *Phone calls from New York* on page 15. <u>Underline</u> four countries.
- **2** Read again. Write the names.

1	<u></u>	is	a	teacher.

- 2 _____ is Mexican.
- 3 _____ is from Canada.
- 4 is Indian.

Listening

- 3 ► 15 Listen to Anne-Marie. Tick (✓) the phone number (a or b).
 - a 718 730 7121
- b 718 760 7101
- 4 Listen to Nelson. Write.
 - 1 work phone number _____
 - 2 home phone number _____

Grammar my, your

MY, YOUR

What's your phone number? My phone number is 718 760 7101.

Now look at page 158.

5 Write *my* or *your*.

R: Hi. 1 _____ name's Ramon.

N: Hello. I'm Nelson.

N: Ramon, what's 2 phone number?

R: ³ work number is 917 275 6975.

N: Thanks. What's ⁴ mobile number?

R: It's 917 398 9763.

N: Thanks.

6 Work in pairs. Ask and answer questions.



mobile number



work number



home number

Vocabulary greetings

7 Write the expressions in the correct places. Listen and repeat.

Bye Hello





8 Listen to two conversations. Write the numbers (1 or 2).

Bye, Anne-Marie.
Fine, thanks. And you?
Good morning, Ramon.
How are you?
I'm OK.
Goodnight, Ramon.

9 19 Listen and repeat the conversations.

Speaking _my life

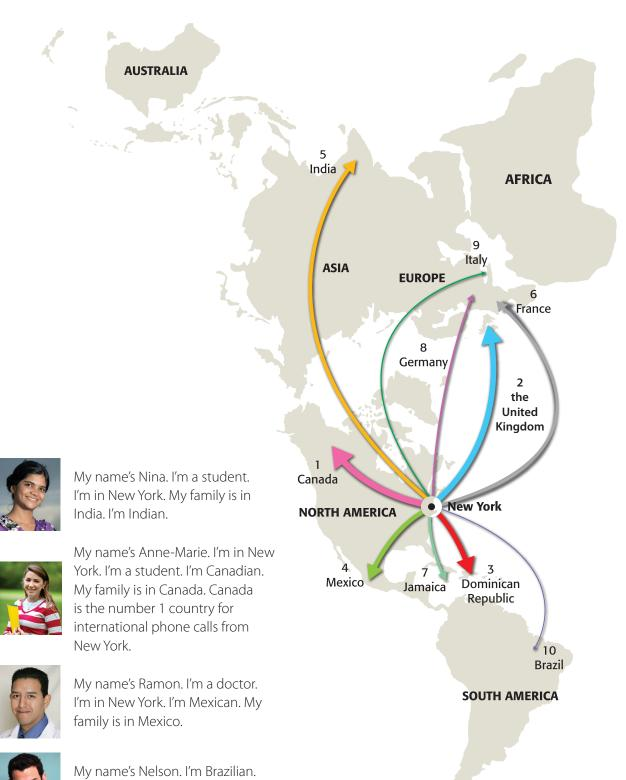
10 Practise the conversations in Exercise 8 with your class.

Good afternoon, Vicente. How are you?



PHONE CALLS FROM NEW YORK COUNTRIES TEN







I'm a teacher. I'm in New York. My family is in Brazil.

1d What's this in English?

Vocabulary in the classroom

1 21 Listen. Write the words.











2 Listen to the words from Exercise 1 and repeat.

3 Work in pairs. Point to a photo in Exercise 1. Ask and answer questions.

What's this in English?	It's	a
Can you spell i	t?	Yes
Thanks.		

Real life classroom language

- 4 23 Listen. Look at the classroom language box.
- 5 23 Listen again. Write T (teacher) or S (student).

CLASSROOM LANGUAGE

Good afternoon, everyone. TSit down, please. Open your books. Look at page six. Sorry I'm late. Can you repeat that, please? I don't understand. Can you spell it, please? What's this in English? Do Exercise seven at home. See you next time.

6 Pronunciation questions

1 T: Good morning.

- a 24 Listen and repeat the questions from the classroom language box.
- **b** Look at the audioscript on page 182. Practise conversations 4, 6 and 7.
- **7** Work in pairs. Write the words. Practise the conversations.

	S: That's OK. Sit down	n,
2	S: Can you	that, please?
	T: Yes. Look at	ten.
3	T: Look at the photo.	
	S: I don't	

I'm late.

AN IDENTITY CARD

1e My ID

Writing an identity card

- 1 Look at the ID card and find:
 - 1 the name of the company
 - 2 the name of the visitor



- 2 Writing skill capital letters (1)
- **a** <u>Underline</u> the capital letters on the ID card.

Nelson Pires

Rio de Janeiro

b Write these words in the table.

Brazil

Brazilian

Portuguese

a city	London
a country	the United Kingdom
a language	English
a name	Alex Treadway
a nationality	British

- Rewrite the sentences with the correct capital letters.
 - 1 santiago is in chile.
 - 2 maya davis is a teacher.
 - 3 I'm chinese.
 - 4 He's from tokyo.
 - 5 She's from canada.
 - 6 I speak french.


- **3** Complete the ID cards with the information. Use capital letters.
 - dublin sean booth



american cathy johnson



paris bangkok sydney jan sastre



- **4** Write your ID card.
- **5** Work in pairs. Check your partner's card. Check the capital letters.

1f My top ten photos



Before you watch

1 Work in pairs. Look at this photo. Complete the information about Tom.

I'm is my name's

Hi. My ¹
Tom. ²
a photographer.
This ³
my

favourite *National*Geographic photos

– of people and places.

2 Look at the word box on page 18. Listen and repeat the words.

While you watch

3 □ 1 Watch the video. Tick (✓) the correct column.

photo	a man	a woman	people	an animal / animals
1		1		
2				
3				
4				
5				
6				
7				
8				
9				
10				

4 Work in pairs. Compare your answers from Exercise 3.

Photo number two is a man.

Yes, I agree.

5	1	Watch the video again.	<u>Underline</u>
	the co	orrect country.	

Photo 1 Nepal / India

Photo 2 China / Nepal

Photo 3 Mongolia / Vietnam

Photo 4 the United States / Canada

Photo 5 Brazil / Bangladesh

Photo 6 Canada / New Zealand

Photo 7 Australia / the United States

Photo 8 Mozambique / South Africa

Photo 9 Namibia / Kenya

Photo 10 Kenya / South Africa

6 Read the sentences. Write true (T) or false (F). Watch the video again and check.

Photo 1 The photographer is Alex Treadway.

Photo 2 The man is from the Himalayas.

Photo 3 The woman is happy.

Photo 4 The fisherwoman is from Alaska.

Photo 5 This is a photo of water buffalo.

Photo 6 The whale is in the ocean.

Photo 7 The climber is Jimmy Chin.

Photo 8 The photo is in Africa.

Photo 9 The photographer is from National Geographic.

Photo 10 Tom says 'This photo is my favourite.'

7 Watch the video again. What's your favourite photo?

After you watch

8 Complete the information about three of the photos.

Photo 1 is by Alex Treadway. The woman is ¹_____ Nepal in the Himalayas. ²____ Nepalese.

Photo 7 ³	by Jimmy Ch	nin. This
4 Kate	Rutherford. 5	's from the
United States	s. She's a climb	er.

Photo 10 is peo	ple 6	Namibia	in
Africa. 71	by Chri	s Johns. ⁸	ã
National Geogra	<i>aphic</i> ph	otographer.	

9 Write about your favourite photo.

UNIT 1 REVIEW AND MEMORY BOOSTER

Grammar

1 Complete the sentences with these words.

	ľ	m	you're	he's	she's	it's	it's
	1		My nam zil.	ne's Ro	sa.	f	rom
	2	Th	is is Davi	id.	a t	eache	er.
	3	I'm	from O	ttowa.		in C	anada.
	4	A:	I'm Alair	١.			
		B: (Oh!	m	y teache	er!	
	5		rina is fr				alian.
			c is from				
)	C	omp	olete the	senten	ces with	n my o	or <i>your</i> .
	1	I'm	Susana.	What	s	na	me?
	0	TT	11 T/		11		

1	I'm Susana	. What's	_name?
2	Hello. I'm	teacher.	
3	Hi	name's Samir.	
1	What's	nhone num	hor?

- 5 Open _____ books at page four.6 This is ____ phone number: 718760.
- 3 >> MB Make true sentences.

My name's	 . I'm from	 •
I'm		

I CAN

talk about people and places (be) use my and your correctly

Vocabulary

4 Write the names of the objects.



5 Complete the countries. Write the nationalities.

1	V	t n	m	
2	g	p t		
3	S	th	f r	C
4	R	S S		
5	Br_	z1		
6	Sp	n		

- 6 MB Work in pairs. Take turns.
 Student A: Write five numbers. Say the numbers to your partner.
 Student B: Write the numbers. Check.
- 7 MB Work in pairs. Take turns. Student A: Write five words. Say the letters of the words to your partner. Student B: Write the words. Check.

I CAN
talk about things in the classroom
talk about countries and nationalities
greet people
count to ten
say the alphabet and spell words

Real life

- **8** Match 1–5 with a–e to make exchanges.
 - 1 Sorry, I'm late.
 - 2 What's this in English?
 - 3 This is a table.
 - 4 Can you repeat that, please?
 - 5 See you next time.
 - a Yes. Work in pairs.
 - b Can you spell it, please?
 - c Bye.
 - d It's a computer.
 - e That's OK. Sit down, please.
- **9** Work in pairs. Practise the exchanges in Exercise 8.

I CAN	
understand classroom instructions	
talk to my teacher and my classmates about the lesson	