


LESSON A GIFTS



VIDEO What Do You Carry With You?

A	Look at the photo and the title of the video. Guess: What is the video about?
	Circle your answer. Tell a partner.

- a. gifts b. important items c. friends
- **B** Watch the video. Check your answer in **A**.
- **C** What items are in the video? Check (✓) the ones you see.
 - □ a photo
 □ keys
 □ a cell phone
 □ a map

 □ candy
 □ a computer
 □ a ring
 □ a wallet

 □ a book
 □ a soccer ball
 □ an apple
 □ a camera
- **D** What do you carry with you? Tell a partner.

I always carry a book.

VOCABULARY

Match each item in the list with an item on the website. Write the numbers on the website.

1. a backpack

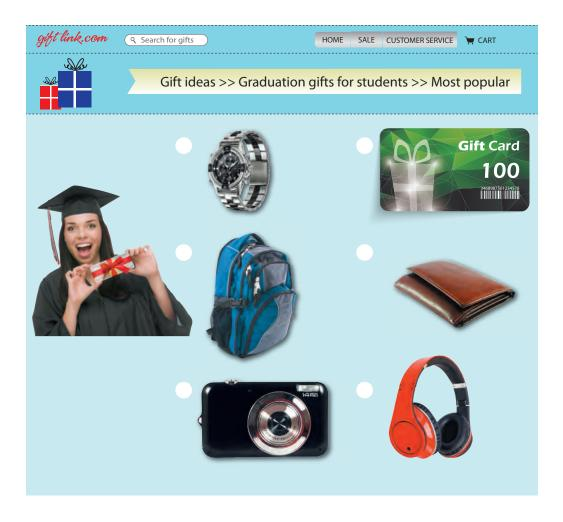
4. headphones

2. a camera

5. a wallet

3. a gift card

6. an expensive watch



Look at the gifts. With a partner, ask and answer a question about each one.



- Answer these questions with a partner.
 - 1. What items in **A** do you have?
 - 2. What is the best gift for a student?
 - 3. Which of these gifts is your favorite?

LISTENING

- Listen for details. Listen and circle the correct answers. CD 1 Track 18
 - 1. Sue is Tak's classmate / friend.
 - 2. Tak is buying her a graduation / birthday gift.
 - 3. Sue likes baseball / tennis.
 - 4. She likes hip-hop / pop music.

Word Bank

birthday = day someone was born brand = category of products made by a company

В	Listen for sequence. Listen. Number the items as you hear them. (You will not number all of the
	items.) CD 1 Track 19

a backpack _____ a camera ____ headphones _____ a watch ____ a wallet _____ a gift card _____

Listen. Does Tak buy each item? Why or why not? Check and circle your answers. CD 1 Track 20

1. ☐ buys ☐ doesn't buy It's a boring / fun gift.

It's a nice / an expensive gift. 2. □ buys □ doesn't buy

They're popular / her favorite brand. 3. □ buys □ doesn't buy

WORLD LINA

What's a popular graduation gift in your country? Go online. Find some examples.



SPEAKING

Listen to the conversation. Then practice it with two partners. CD 1 Track 21

SUN: Oh, no...

PAULA: What's wrong, Sun?

SUN: My wallet. Where's my wallet?

PAULA: Is it in your pocket?

SUN: Um... no.

PAULA: What about your backpack?

SUN: No, it's not. I can't find it anywhere!

MAN: Hmm... what's this? Excuse me, miss?

SUN: Yes?

MAN: Is this your wallet?

SUN: Yes, it is! Thank you very much!

MAN: You're welcome.



Practice the conversation again. Take a different role. Replace the underlined word in A to ask about the items below.



key





SPEAKING STRATEGY

- Imagine you lost one of the important items below. Create a short dialog. Thank and reply to each other formally.
- Repeat the dialog in **C**. This time, thank and reply to each other informally.

Useful Expressions			
Giving and replying to thanks			
Saying Thank you		Replies	
Thank you very much.	formal	You're welcome.	
Thank you.	\uparrow	My pleasure.	
Thanks a lot.	\downarrow	Sure, no problem.	
Thanks.	informal	You bet.	









a notebook

a laptop

GRAMMAR

Turn to page 199. Complete the exercises. Then do **B** and **C** below.

Spelling Rules for Forming Plural Nouns			
Most plural nouns are formed by adding s:	$camera \rightarrow camera \textbf{s}$	$pen \to pen \boldsymbol{s}$	
For nouns ending in a <u>vowel</u> + y add s:	$boy \to boys$		
<pre>but For nouns ending in a consonant + y, drop the y and add ies:</pre>	$\text{dictionary} \rightarrow \text{dictionaries}$		
For nouns ending in a <u>vowel</u> + o add s:	rad io → radio s		
but For nouns ending in a consonant + o,add s with some nouns and es with others:	$phot \mathbf{o} \to phot \mathbf{os}$	pota to → potato es	
For nouns ending in <i>ch</i> , <i>sh</i> , <i>ss</i> , or <i>x</i> , add <i>es</i> :	cla ss → class es		
For nouns ending in f / fe , change it to $ve + s$:	kni fe → kni ves	$leaf \to leaves$	

Pronunciation: Plural endings. Listen and repeat. Then practice saying the singular and plural forms of the nouns. CD 1 Track 22

Group 1	
$class \rightarrow classes$	$wish \to wishes$
$\text{watch} \rightarrow \text{watches}$	language $ ightarrow$ languages
Group 2	
$backpack \rightarrow backpacks$	$laptop \rightarrow laptops$
$notebook \rightarrow notebooks$	$wallet \rightarrow wallets$
Group 3	
$camera \rightarrow cameras$	gift card \rightarrow gift cards
$\text{key} \rightarrow \text{keys}$	$pen \to pens$

- Read the rules of the guessing game. Then play the game with a partner.
 - 1. Write the number 1 on five pieces of paper.
 - 2. Write the number 2 on five pieces of paper.
 - 3. Mix up the pieces of paper and place them face down.
 - 4. Choose a word from the list in Exercise **B** and pick up a piece of paper.
 - 5. Draw one or two pictures of your word (for example one pen or two backpacks).
 - 6. Your partner guesses the answer and then spells out the word.

The answer is backpacks. B-A-C-K-P-A-C-K-S.

6 COMMUNICATION

A Practice the conversation with a partner.

LUCAS: Oh, let's see.... What's this? Wow, it's a cool watch. Thanks, Jane.

I really like it.

JANE: No problem, Lucas. I'm glad you like it.

B Practice the conversation again with a different gift idea and way of saying *Thank you*.

When people say <i>Thank you</i> for a gift, they also say		
	I really like it / them.	
Thonks	I like it / them a lot.	
Thanks.	It's They're	cool / beautiful / great / nice / perfect.

C Think of a gift. Write the name of the gift on a small piece of paper. Fold the paper.



D Follow these gift-giving steps.

Exchange the gifts you wrote in C with a partner. Thank your partner.
 Write the name of the gift in the box below.

2. Exchange the gift you got with a new partner. Then do this three more times. Write each new gift in the box.

Gifts
1
2
3
4
5

Tell a new partner about your gifts. Which is your favorite?

I got sunglasses, a watch, a laptop....

What's your favorite?

The laptop!



LESSON

IMPORTANT ITEMS



VOCABULARY

- A Cook at the photo. Read the information. Then circle the correct word with a partner.
 - 1. A pack rat's room is / isn't clean.
 - 2. A pack rat keeps / throws out old things.
 - 3. For a pack rat, only the expensive / cheap and expensive things are important.
- **B** Complete the sentences. Make them true for you.
 - 1. My room is / isn't messy.
 - 2. It's hard / easy to find things in my room.
 - 3. Usually, I keep / throw out old things.
 - 4. True or False for you: Sometimes, I buy something because it's cheap, but I don't use it.
- Tell a partner your answers in **B**. Are you similar to Laura?

My room isn't messy. It's clean and comfortable.

Laura is a "pack rat." There are many old things in her room: clothes, bags, photos. She doesn't use these things anymore. Some of the things are expensive. But some things, like the clothes, are **cheap**. For Laura, they are all **important**. She **keeps** everything!

Laura's room is **messy**, and it's **hard** to find things. For you and me, her room is **uncomfortable**, but not for Laura! She likes it.

The prefix **un** = **not**

Word Bank

Opposites

 $cheap \leftrightarrow expensive$

 $\textbf{comfortable} \leftrightarrow \textbf{uncomfortable}$

 $\mathsf{hard} \leftrightarrow \mathbf{easy}$

important ↔ unimportant

 $keep \leftrightarrow throw \ out$

 $\mathsf{messy} \leftrightarrow \textbf{clean}$

LISTENING







- A Make predictions. Alison is cleaning her room. She is talking to her friend Mia about the things above. Guess: Which country are these things from?
- Listen for gist. Listen. Number the things above (1, 2, 3) as you hear them. CD 1 Track 23
- C Listen for details. Listen again. Does Alison keep or throw out each thing? Why? Mark the correct answers. CD 1 Track 23

Alison		Why?	
 □ keeps it. 	\square throws it out.	It's clean / cool / old.	
2. □ keeps it.	\square throws it out.	It's a(n) nice / interesting / bad photo.	
3. □ keeps it.	\square throws it out.	It's from an expensive store.	
		a good friend.	
		a popular museum.	

Do you keep any old things? Why? Tell a partner. Give an example.

3 READING

- A Infer information. Read the title, the sentences under it, and the boxed information.

 Guess: What is a photographer's most important item? What is an archaeologist's most important item?
- **B** Scan for information. Read the article. Then follow the steps below.
 - Circle each person's important item(s).
 - Why is the item important to the person? Underline the answer.
- C With a partner, explain each person's most important item.
 Use your answers in **B**.

Person 1 is Cory Richards. His most important item is....

What item is important to you? Why? Tell a partner.

Are any answers the same in your class?

It's my cell phone. There's a lot of important information on my phone.

Word Bank



GPS



hat



sunscreen



Interview three people outside of class. What item is important to each person? Why? Tell the class. What answers are popular?



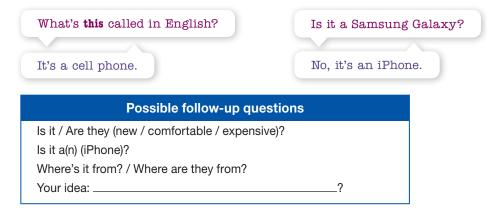


GRAMMAR

Turn to page 200. Complete the exercises. Then do **B-D** below.

this / that / these / those		
What's this called in English?	It's a "cell phone."	
Is that a new phone?	Yes, it is.	
Are these your keys?	No, they're not.	
Are those headphones comfortable?	Yes, they are.	

- Look in your backpack or bag. Put three or four things from it on your desk (for example, your keys, wallet, or phone). Then follow the steps below.
 - 1. Pick up an item on your partner's desk. Ask what it's called in English.
 - 2. Ask one follow-up question about the item.
 - 3. Change roles. Repeat steps 1 and 2.



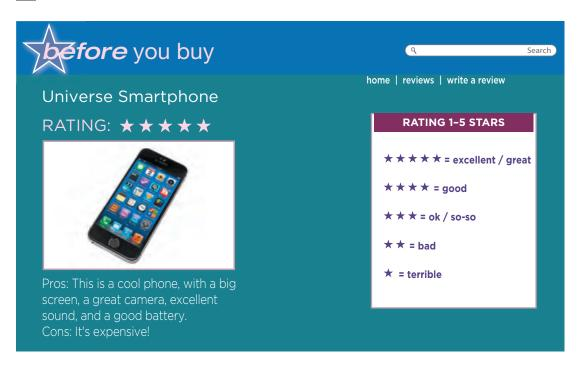
- Work with your partner. This time:
 - 1. Point to an item on your partner's desk. Ask what it's called in English.
 - 2. Ask one more question about the item.
 - 3. Change roles. Repeat steps 1 and 2.



Repeat **B** and **C** with a new partner. Use items around the classroom.

RITING

Read a rating of this item. Is it a good phone? Why or why not? Tell a partner.



- Think of a product (a phone, a tablet, a bike, headphones, etc.).
 - 1. What's good about it? Write one or two things. What's bad about it? Write one thing.
 - 2. Find a photo of it online.

COMMUNICATION

Tell four people about your item from above. Show the photo. Then listen and complete the chart below with information about their products.

Product name	Pros	Cons
Example: Universe	The screen is big. The sound is excellent. The battery is good.	It's expensive.
1.		
2.		
3.		
4.		

Which product from your list in **A** is the best? Why? Tell a new partner.

The Universe? Oh yeah, that's a good phone.