8

## Lifelong Learning and Review

Divers examine the remains of a skeleton found in an underwater cave.



Bringing the world to the classroom and the classroom to life



- Organize study materials
- Make purchases
- Give and follow directions
- Make goals
- Develop a study schedule

## Look at the photo and answer the questions.

- 1. What job do the people have?
- 2. What can they learn from what they have found?



#### GOAL Organize study materials

#### $\bigcap_{(D)}$ **A.** Listen and repeat.





binder



dividers



sticky notes



paper clips





highlighter pen

**B. COLLABORATE** In a group, write more items you use to organize your study materials.



## $\bigcap_{\substack{\text{(D)} 2\\\text{(R45)}}} C. Listen and choose the correct answer.$

- 1. What size binder do they need?
  - 1 inch
  - $\Box$  1 ½ inches
  - 3 inches
- 2. How many dividers do they need?
  - □ one divider
  - three dividers
  - ☐ five dividers
- 3. How many sheets of lined paper do they need?
  - 50 sheets
  - 100 sheets
  - 200 sheets
- D. Look through units 1–7. For your binder, write the page numbers and two words for each section.

Section	Reference pages	Example vocabulary
Basic Communication (Pre-Unit, Unit 1, and Unit 2)	2-59	
Consumer Economics (Unit 3 and Unit 4)		
Community Resources (Unit 5)		
Health (Unit 6)		
Occupational Knowledge (Unit 7)		

#### E. Interview and write about your partner. Report to a group.

1. What's your name?
2. Where do you live?
3. What is your phone number?
4. What is your date of birth?
5. Are you married?
6. Where are you from?

**F. CREATE** Make a personal profile like the one below on a separate piece of paper. Use it as the first page of your binder.

PERS	ONAL PI	ROFILE	
School:			
Teacher:			
First Name:			
Middle Name:			
Last Name:			
Address:			
City:			
State:			
Zip:			
Country:			
Marital Status (circle):	Single	Married	Divorced



#### GOAL Make purchases

A. Read the advertisement.



How much **is** the paper? How much **are** the notebooks?

#### **G** B. Look at the ad and practice the conversation.

CD 2 TR 46

Customer:	Excuse me, how much are the dividers?
Salesperson:	They are \$2.00 for a set of nine.
Customer:	Thanks. I need one set, please.



## $\bigcap_{O2}_{TR47}$ C. Listen and repeat.

INCHES a two-inch binder = a 2" binder

I need ... a box of pencils. a two-inch binder. a set of five colored dividers. a package of paper. a box of ballpoint pens. a notebook.

**D.** Look at the ad in Exercise A and write three more items you want. Write the total.

Reams Office Supplies
2"Binder \$3.00
 Total
Customer Copy

E. Practice the conversation. Use the information in Exercise A to make new conversations.

Salesperson:	What do you need?
Customer:	l need a <u>two-inch binder.</u>
Salesperson:	They are over here.
Customer:	How much are they?
Salesperson:	They are <u>\$3.00</u> each.

F. APPLY Visit an office supply store in person or online and check prices.

**G.** In a group, make a list of food you can buy in a supermarket.

Food	Price

H. In a group, make a list of clothing you can buy in a clothing store.

Clothing	Price

- I. Look at Exercise E. Write and practice new conversations about your lists in exercises G and H.
- J. CREATE Look back at units 3 and 4. Prepare a section about *Consumer Economics* in your binder.

\_ \_

\_ \_

\_\_\_\_\_

\_\_\_\_\_

**Clothing Vocabulary** 

**Food Vocabulary** 

**Questions and Sentences** 

#### **3** Where's the office supply store? LESSON

#### GOAL Give and follow directions

#### A. **PREDICT** Look at the picture. What is happening?



## $\bigcap_{(D) 2 \\ TR48} B. Listen to the conversation. Write.$

Woman:	Excuse me, where is Reams Office	Supplies?		
Man:	It's on First Street.			
Woman:	Where's First Street?			
Man:	Go straight on this street. Turn		_ on Main Street	
	and	_ on First. It's	th	e
	electronics store.			
Woman:	Thanks.			

#### C. INTERPRET Read.

City Phon	e Directory
Nursing Schools	Optometrists
Ace Nursing Schools	Dr. Michael's Eye Exams
8237 Beachnut Ave555-6732	1723 First St555-331
Metropolitan Nursing	Quick Check Glasses
2467 Apple Lane 555-3472	3456 W. Circle Ave 555-677
Office Supply	Painting Supplies
Pencil Head Stationers	Bill's Painting Supply
11 Broadway 555-3411	5678 First St. 555-130
Nottingham Paper	Paint for Less
23400 Portland Ave555-0045	15 Broadway555-373
Reams Office Supplies	Picture Perfect
1717 First St	3452 W. Circle Ave 555-469

#### **D.** Read the conversation.

Man:	Excuse me, where is <u>Reams Office Supplies</u> ?
Woman:	It's on <u>First Street</u> .
Man:	What's the address?
Woman:	It's <u>1717 First Street</u> .
Man:	Thanks.

**E.** Practice the conversation in Exercise D. Use the information in Exercise C to make new conversations.

F. CREATE Draw a map from your school to an office supply store in your community.

PREPOSITIONS
It's next to the bank.
It's <i>between</i> the bank and the store.
It's on the corner.

**G.** Write directions to the office supply store.

H. Look back at Unit 5. Prepare a section about *Community* in your binder.

**Important Vocabulary** 

**Questions and Sentences** 

LESSON 4 Sleep eight hours a night

GOAL Make goals

#### A. Read Carina's goals.

#### My Goals

- ✓ Sleep eight hours a night.
- $\Box$  Go to school every day.
- Exercise one hour a day.
- ☑ Eat three good meals a day.
- □ Study English at home one hour a day.
- ☑ Read an article in English online.
- □ Watch the news in English online.

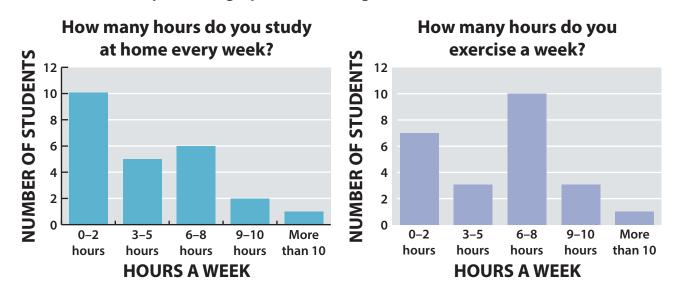
## $\bigcap_{(D_2)} B.$ Listen and check Liang's three goals.

- $\Box$  Sleep eight hours a night.
- $\Box$  Go to school every day.
- Exercise one hour a day.
- Eat three good meals a day.
- □ Study English at home one hour a day.
- $\Box$  Read an article in English online.
- □ Watch the news in English online.

#### C. Talk about Carina's and Liang's goals.

**EXAMPLE:** Liang's goal is to sleep eight hours a night.

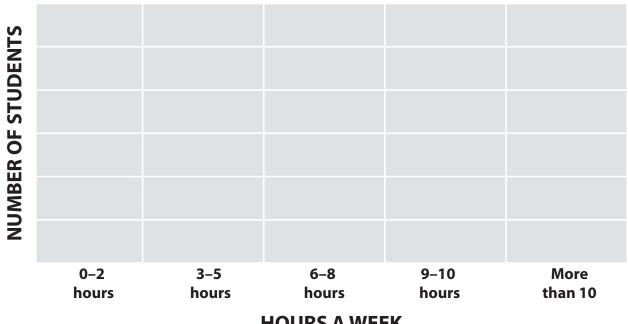




**D. INTERPRET** Study the two graphs about Liang's class.

**E. SURVEY** Take a class poll. Ask, "How many hours do you study at home a week?" Create a bar graph with the information.

## How many hours do you study at home every week?



F.	Interview a partner. Write his or her answers.		
	1. How many hours do you exercise every week?		
	2. How many hours do you sleep every night?		
	3. How many hours do you study every day?		
	4. How many meals do you eat every day?		
	5. How many days do you go to school a week?		
G.	• APPLY Write your goals.		

**H. CREATE** Look back at Unit 6. Prepare a section about *Health* in your binder.

\_ \_

\_ \_

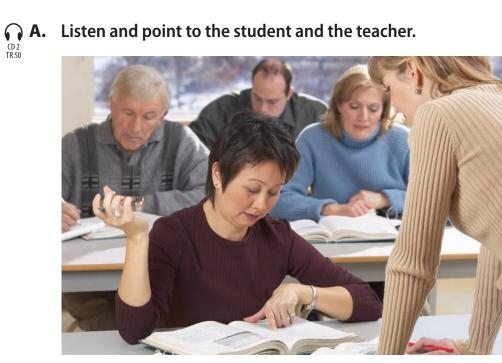
\_ \_

Important Vocabulary

Questions and Sentences



#### GOAL Develop a study schedule



**B. CLASSIFY** Look at the teacher and student duties. Complete the table.

help students	study at home	come to class on time
study new words	prepare lessons	do homework

Student duties	Teacher duties
	help students

**C.** Add more duties to the table in Exercise B.

## **D. INTERPRET** Read and talk about the schedule. When does Liang work? When does Liang study?

	Sunday	Monday	Tuesday	Wednesday	Thursday	Friday	Saturday
6:00 a.m.	Breakfast						
9:00 a.m.		School	School	School	School	Study	Study
11:00 a.m.	Lunch						
1:00 p.m.		Study	Study	Study	Study	Study	Study
3:00 p.m.							
5:00 p.m.		Work	Work	Work	Work	Work	
7:00 p.m.	Dinner						
9:00 p.m.							

#### LIANG'S SCHEDULE

#### **E.** Answer the questions.

- 1. When do you study at school?
- 2. When do you study at home?
- 3. When do you work? \_\_\_\_\_

4. When do you eat breakfast, lunch, and dinner? \_\_\_\_\_, \_\_\_\_, \_\_\_\_, \_\_\_\_,

#### **F. CREATE** Complete your schedule.

#### **MY SCHEDULE**

Sunday	Monday	Tuesday	Wednesday	Thursday	Friday	Saturday

#### **G.** Read and talk about Liang's evaluation.

Name: Liang Ochoa			
Studies at home Comes to class on time	Yes Yes	No No	
Speaks English in class Is organized	Yes Yes	No	
Teacher's signature: <u>Jennífer Þouglas</u>			

#### H. Ask questions about Liang.

**EXAMPLE:** Does Liang study at home?

#### I. **EVALUATE** Complete an evaluation about yourself. Ask your teacher to sign it.

Name:			
Studies at home	Yes	No	
Comes to class on time	Yes	No	
Speaks English in class	Yes	No	
ls organized	Yes	No	
Teacher's signature:			

J. Look back at Unit 7. Prepare a section about *Occupational Knowledge* in your binder.

#### Important Vocabulary

#### **Questions and Sentences**

## LIFESKILLS **It's easy to get organized**

#### **Before You Watch**

- A. Look at the picture and answer the questions.
  - 1. Where are Hector and Mateo?
  - 2. What's wrong with Mateo?

#### While You Watch

**B.** Watch the video and complete the dialog. Use the words in the box.



	dividers	have	need	notebook	organized	What	
ŀ	lector:	Look, Mateo. It's ea in a binder with di		organized		everything	
ľ	lateo:	How many (2)		do l need?			
ŀ	lector:	How many classes do you (3)?					
ľ	lateo:	Five—I have five c	asses.				
ŀ	lector:	Then you (4) Here, I'll give you s		five dividers, ers.	one for each class.		
ſ	lateo:	(5)	e	lse do you think I nee	d?		
ŀ	lector:	You need pencils,	oens, a package o	of paper, and a (6)			

#### **Check Your Understanding**

- **C.** Show the correct order of the events by writing a number next to each sentence.
  - a. \_\_\_\_\_ Mateo can't find his vocabulary list.
  - b. \_\_\_\_\_ Hector tells Mateo what he needs to get organized.
  - c. \_\_\_\_\_ Hector gives Mateo some dividers for his notebook.
  - d. 1 Mrs. Smith gives the class an extra reading.
  - e. \_\_\_\_\_ Mrs. Smith leaves the classroom.

### Review

#### A. Match. Draw a line.

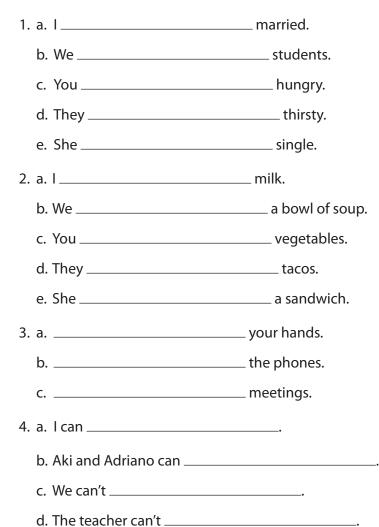
1. January,	, March	a.	dairy
2. This person answers phones in an	office.	b.	address
3. It is at the end of your arm.		c.	aspirin
4. your home		d.	bank
5. milk, cheese, butter		e.	bread
6. not sunny		f.	dime
7. medicine for a headache		g.	doctor
8. a place for money		h.	February
9. food for a sandwich		i.	hand
10. ten cents		j.	June
11. This person can work in a hospital.		k.	cloudy
12. May,	_, July	I.	receptionist
13. clothing for winter		m.	ride
14. a place to buy food		n.	shoes
15. You wear them on your feet.		о.	supermarket
16. You	a bicycle.	p.	sweater

#### **B.** Write three words for each unit.

Unit	Words	Unit	Words
Personal information		Our Community	
Our Class		Healthy Living	
Food		Work	
Clothing		Lifelong Learning and Review	

С.	Find the page number from the Vocabulary List on pages 212 and 213 and write the sentence.
	Phrase: marital status
	Page number: <u>20</u>
	Sentence: <u>He is single</u> .
	Phrase: extra large
	Page number:
	Sentence:
	Phrase: go straight
	Page number:
	Sentence:
	Word: checkup
	Page number:
	Sentence:
D.	Find two new words from the Vocabulary List on pages 212 and 213.
	Word:
	Page number:
	Sentence:
	Word:
	Page number:
	Sentence:

#### E. Use the Grammar Reference on pages 214–216 and fill in the blanks.



#### F. Write the plural forms.

Singular	Plural
pear	
cookie	
banana	
egg	
tomato	

#### 1. **COLLABORATE** Form a team with four or five students. In your team, you need:

Position	Job description	Student name
Student 1: Team Leader	Check that everyone speaks English. Check that everyone participates.	
Student 2: Writer	Organize and add sections to the study guide.	
Student 3: Artist	Decorate the study guide.	
Students 4/5: Spokespeople	Prepare a presentation.	

- 2. Complete your binder from this unit. Share the information from your binder with your group.
- 3. Use your binders to make a team binder. This will be a study guide for new students.
- 4. Decorate the study guide.
- 5. Present your study guide to the class.



**READING CHALLENGE** MARITZA MORALES CASANOVA eXpl Orer

# Creating Lifelong Learners

"I saw my friends hurting animals and plants at school and they didn't understand that they are living beings and must be respected." -Maritza Morales Casanova

#### **PREDICT** Look at the picture and answer the questions. Α.

1. Where is Maritza?

2. What is she doing?

**PREDICT** Look at the words. Draw lines to match the words and the definitions. Β.

the Earth

the planet

nature -

living things like plants and animals lifelong learning help someone or something be safe take care don't stop learning

206 Unit 8

#### C. Read about Maritza Morales Casanova.

Maritza Morales Casanova is a teacher. She believes the nature around us is important. At the Ceiba Pentandra Park in Mexico, she and her fellow teachers show people how to take care of the planet. She wants everyone to learn and continue learning. She teaches her students to be lifelong learners. That's why most of the teachers at the park are children!

#### **D.** Answer the questions about the paragraph.

1. What does Maritza do?

She's a \_\_\_\_\_

- 2. *What* is the name of the park?
- 3. Where is the park?
- 4. Who are the teachers?
- E. Practice asking and answering the questions in Exercise D.

## **F. SURVEY** Ask five students about their favorite subjects. Complete the table. Write any new subjects in the spaces provided.

- A. What is your favorite subject?
- **B.** My favorite subject is <u>science</u>.

Name	English	Math	Science	History	 ·
Maritza			<b>√</b>		