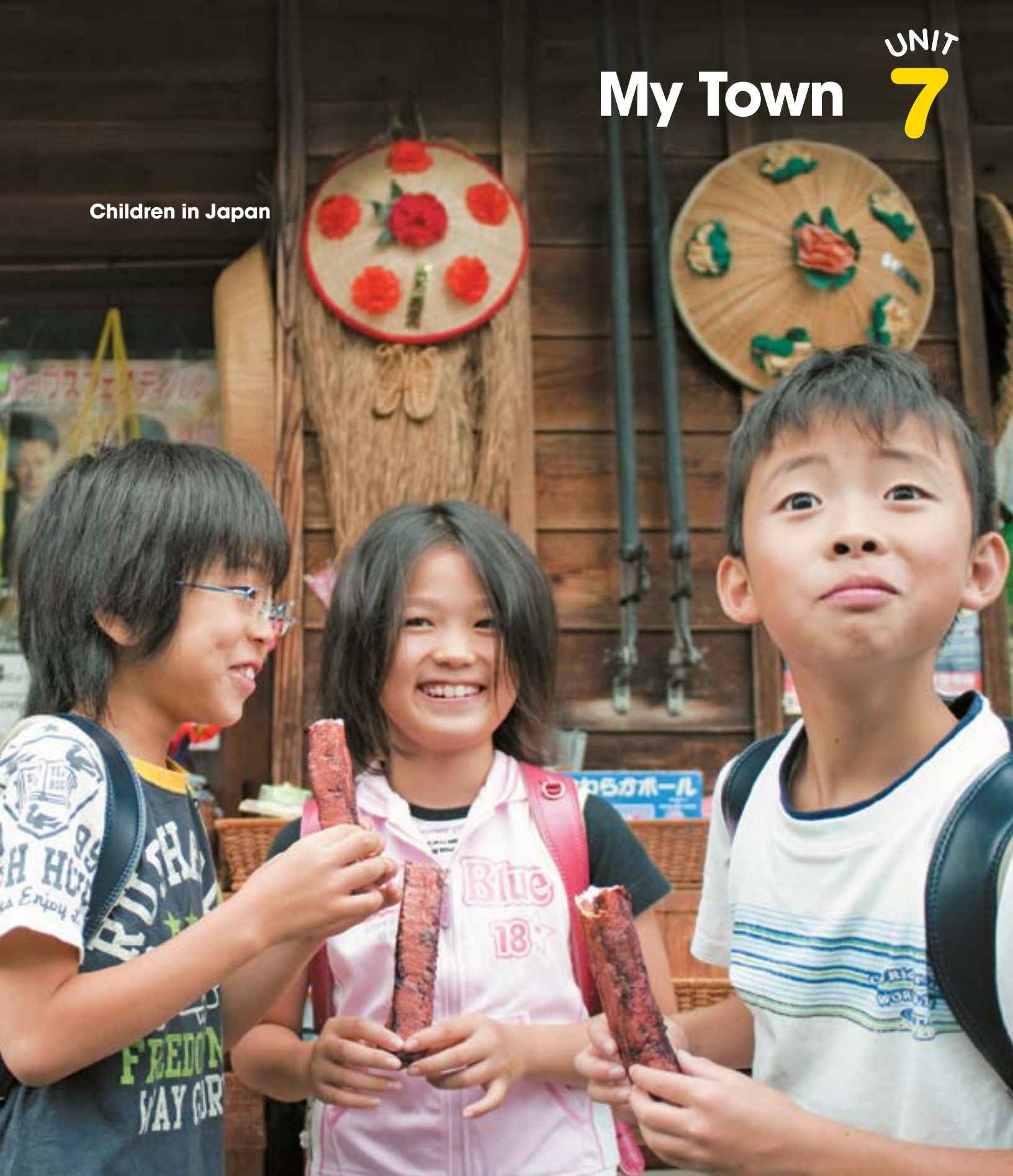


Children in Japan



Look at the photo. What can you see?

LESSON 1 Words

1 Listen and point. TR: 101



library



park



playground



store



street



swimming pool



town center



zoo

2 Listen and repeat. TR: 102

3 Point and say.

It's a street.

It's a library.

LESSON 2 Grammar



1 Listen and chant. TR: 103

There's a street, a street, a street in the town.
There's a store, a store, a store on the street.
There's a girl, a girl, a girl in the store.
There's a store, a store, a store on the street.
There's a street, a street, a street in the town.

2 Listen and read. TR: 104

There's a store on the street.
There's a library in the town center.

3 Write.



1. There's a swimming pool in the park.
2. _____'s a store on the street.
3. _____ a girl in the store.
4. _____ a boy on the playground.

LESSON 3 Reading

1 Listen and repeat. TR: 105

real model tiny flower

2 Listen and read. TR: 106

Look at the photo! It's a town. Is it a **real** town? No, it isn't. It's a **model**. It's a toy town. The houses and stores are small. They're **tiny**!

Can you see the boy? He's real. Can you see the **flowers**, too? They're big and yellow. Are they real—or are they models?

Look at the trees. Are they big or small? They're models.

This model town is cool!

3 Read again. Complete the sentences.




1. This town is a model.
2. The _____ and stores are small.
3. The _____ is real.
4. The _____ are yellow.
5. The _____ are small.

LESSON 4 Grammar

1 Listen and read. TR: 107

There's a tree in the park.
There are houses next to the park.

2 Write *There's* or *There are*.



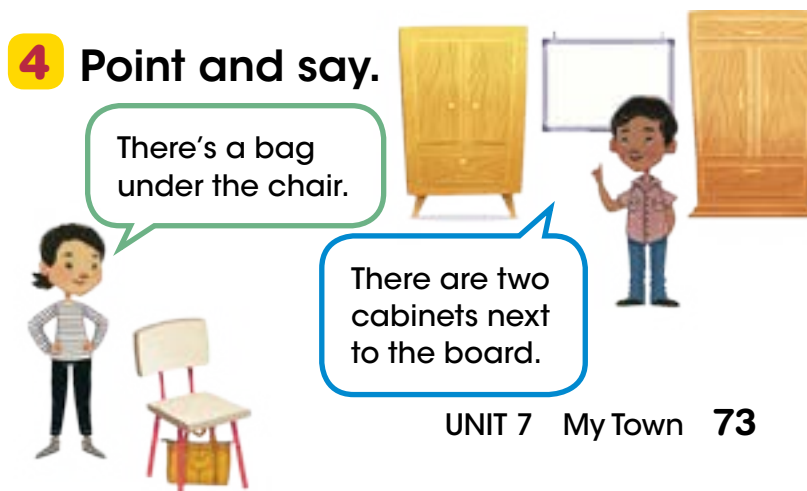
1. There's a museum on the street.
2. _____ trees in the park.
3. _____ a playground next to the swimming pool.
4. _____ stores in the town center.

3 Listen and draw. TR: 108

4 Point and say.

There's a bag under the chair.

There are two cabinets next to the board.



1 Listen and read. 🎧 TR: 109

2 Listen and sing. 🎧 TR: 110 and 111

3 Sing and act. 🎧 TR: 112

Chorus

***This is my town!
Let's look around!***

**In the town center,
there's a pool.
And next to the library,
that's my school!**

Chorus

**There's a playground,
and there's a zoo
with monkeys and elephants
and zebras, too!**

Chorus

**Here in the park,
what can you see?
There are paths and fences,
and gardens with trees.**

Chorus

VALUE Love your town.
Workbook, Lesson 6

1 Listen, point, and repeat. 🎧 TR: 113



bag



bat



jam



man




map

2 Listen, chant, and circle. 🎧 TR: 114

**There's a man with a map.
There's jam in the house.
There's a blue and brown bag.
There's a bat in the house.**


3 Listen and find. Write the word. 🎧 TR: 115



1 Watch and match. Write the numbers.  Video 9



2 Your turn! Ask and answer.



3 Draw and say.

