
Names and Numbers

/

GOALS

- Identify and write the letters of the alphabet.
- ✓ Introduce yourself.
- Ask for and tell names.
- ✓ Spell your name.
- Identify and write numbers.
- Ask for and tell addresses.
- Ask for and tell phone numbers.
- Ask for and tell native countries and languages.
- Complete a registration form.
- Identify and use the verb be.
- Identify and use personal pronouns.
- Identify and use possessive adjectives.




2

ALL RIGHTS RESERVED - NOT FOR RESALE





Say It Listen to the conversation. Say it with your teacher. Use your name.



- A: Hello. I am your teacher. My name is <u>Alison Ryan</u>.
- **B:** Hello. My name is <u>Ping</u> <u>Chang</u>.
- A: Nice to meet you, <u>Ping</u>.
- **B:** Nice to meet you, too.

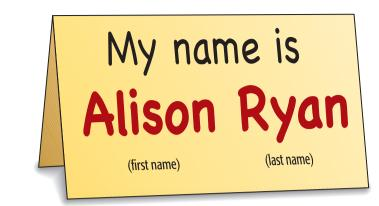
2 Pair Practice Practice the conversation with a partner.



- **A:** Hello. I am your classmate. My name is _____.
- **B:** Hi. My name is _____.
- A: Nice to meet you,
- **B:** Nice to meet you, too.

Group Practice Stand up and introduce yourself to five classmates.

Write Make a name card. Put it on your desk.



6	Pronun	ciation Lis	ten and repea	at.		
	A a	E e	Ιi	0 0	Uu	Y y

6	.ist	en L	isten. Ciro	cle the letter you hear	•	
	1.	A	Е	6.	i	У
	2.	Ι	Е	7.	а	У
	3.	Е	Y	8.	u	W
	4.	А	Ι	9.	i	а
	5.	0	U	10.	e	а





 My first name is T __ N __ A.



2. My last name is L _ P _ _ .



My full name is
 M __ N __ C A
 S __ L __ A.

. . . .

Say It Listen to the conversation. Say it with a partner.



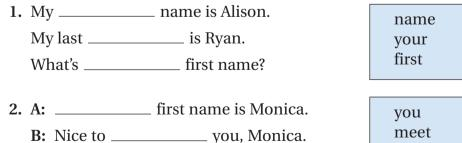
Han / Tanya

- A: Hello. My name is <u>Han Do</u>.
- **B:** I'm sorry. What's your first name?
- A: Han. H-A-N.
- **B:** Nice to meet you, <u>Han</u>. I am <u>Tanya</u>.
- A: Nice to meet you, too, <u>Tanya</u>.

9 Pair Practice Practice the conversation with a partner.

- A: Hello. My name is ______.
- **B:** I'm sorry. What's your first name?
- A: My first name is ______. _____. (Spell your first name.)
- **B:** Nice to meet you, _____. I am _____.
- A: Nice to meet you, too, _____.

Write Complete the sentences with words from the boxes.



A: Nice to meet _____, too.





Teamwork Task Sit in a group of four or five students. Ask your classmates their names. Write their names.

Example: *Student 1:* What's your first name? Student 2: Tanya. T-A-N-Y-A. Student 1: And your last name?

My Classmates				
First Name	Last Name			

Game Time

Bingo

Write a letter in each box. Listen to your teacher. Circle the letters you hear. Say Bingo when you circle three letters in a row. Read your letters to your teacher.





Make another bingo card and play again!



	C Lis	sten List	en and re	peat the	e numbers.			
	-							
0 zero	1 one		2 two		3 three	4 four	•	5 five
		_			_			
6		7		8		9		10
6 six		seven		eigh	ıt	nine		10 ten
11 eleven	12 twelve	13 thirteen	14 fourteen	15 fifteer	16 n sixteen	17 seventeen	18 eighteen	19 nineteen
20 twenty	30 thirty	40 forty	50 fifty s	60 sixty	70 seventy	80 eighty n	90 inety on	100 e hundred

9	Pr	onunciation	Listen and repeat the numbers.
	1.	13 / 30	thirteen / thirty
	2.	14 / 40	fourteen / forty
	3.	15 / 50	fifteen / fifty
	4.	16 / 60	sixteen / sixty
	5.	17 / 70	seventeen / seventy
	6.	18 / 80	eighteen / eighty
	7.	19 / 90	nineteen / ninety

. . . .



Say It Listen to the conversation. Say it with a partner.



- A: What is your telephone number?
- **B:** My telephone number?
- A: Yes.
- B: My area code is <u>eight</u>, <u>one</u>, <u>eight</u>.
- A: And the phone number?
- **B:** My phone number is <u>five, five,</u> <u>five—three, two, three, zero</u>.

Practice more conversations. Use the pictures below.



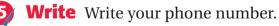
1.



2.

Under Steel 4 Listen and circle the number you hear.

1. 13	30	5. 7 17
2. 18	80	6. 6 60
3. 14	40	7. 90 19
4. 16	60	8. 50 15



- 1. My area code is _____
- 2. My phone number is _____

.....

Say It Listen to the conversations. Say them with a partner.







Her

- **A:** What is <u>his</u> telephone number?
- **B:** <u>His</u> area code is <u>eight</u>, <u>one</u>, <u>eight</u>.
- A: And <u>his</u> phone number?
- **B:** <u>His</u> phone number is <u>five, five, five</u>, <u>nine, eight, five, zero</u>.
- **A:** What is <u>her</u> telephone number?
- **B:** <u>Her</u> area code is <u>three, one, zero</u>.
- A: And <u>her</u> phone number?
- **B:** <u>Her</u> phone number is <u>five</u>, <u>five</u>, <u>five</u>, <u>eight</u>, <u>five</u>, <u>one</u>, <u>three</u>.

Practice more conversations. Use the pictures below.




1. Her



2. His

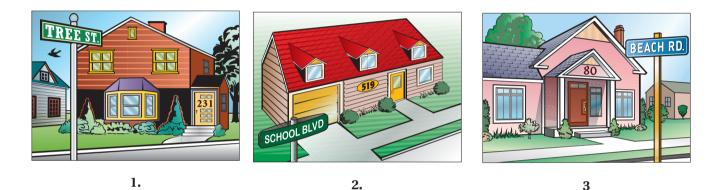
Note: Say your phone number: (818) 555-5670 In the U.S., say your phone number like this: eight, one, eight—five, five, five—five, six, seven, zero, *OR* eight, one, eight—five, five, five—fifty-six, seventy D S

Say It Listen to the conversation. Say it with a partner.



- A: What's your address?
- **B:** My address is <u>324</u> <u>Rose Avenue</u>.
- A: How do you spell that?
- B: <u>Rose, R-O-S-E, Avenue</u>.
- A: Thank you.
- **B:** You're welcome.

Practice more conversations. Use the pictures below.



Word Help: AbbreviationsAve. = AvenueBlvd. = BoulevardRd. = RoadSt. = StreetApt. = Apartment

3 Listen and write the missing numbers.

- 1. My address is _____ Avenue A.
- **2.** My phone number is (213) _____ -65 _____.
- **3.** His area code is ______. His phone number is 555 _____.
- 4. Her address is _____ Rose Avenue. Her apartment number is _____.
- 5. Their phone number is (415) _____ ___ ____ ____ ___

Teamwork Task Work in teams of four.

A. Ask your teammates for their name, address, area code, and phone number. Write their answers.

Ask: What is your first name? What is your address? What is your area code? What is your phone number?

NAME	ADDRESS	AREA CODE	PHONE NUMBER

B. Tell your teacher about one of your teammates.

Game Time

Bingo

Write a number in each box (1–20, 30, 40, 50, 60, 70, 80, 90, 100). Listen to your teacher. Circle the numbers you hear. Say **Bingo** when you circle three numbers in a row. Read your numbers to your teacher.

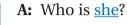
BI	NO	GO

Make another bingo card and play again.



Lesson 3

Say It Listen to the conversation. Say it with a partner.



- **B:** <u>She</u> is my classmate. <u>Her</u> name is Ping.
- **A:** Where is <u>she</u> from?
- **B:** <u>She</u> is from <u>China</u>.

She / Her

ing

Practice more conversations. Use the pictures below.



1. She / Her



2. He / His



3. She / Her



4. He / His



Subject pronouns / Possessive adjectives

Subject pronounsPossessive adjectivesI am from China.My name is Ping.You are from Russia.Your name is Tanya.He is from Vietnam.His name is Han.She is from Brazil.Her name is Monica.We are from Mexico.Our names are Marco and Carolina.They are from New York.Their names are Eric and Alison.



Say It Listen to the conversation. Say it with a partner.

Marco Mexico

Mexico / Spanish

- **A:** Who are they?
- **B:** They are my classmates.
- **A:** Where are they from?
- **B:** They are from <u>Mexico</u>. Their native language is <u>Spanish</u>.

Practice more conversations. Use the pictures below.



1. China / Chinese



2. Haiti / French



3. Iran / Farsi



4. Japan / Japanese

Match Match the country with the language.

C	1. Korea	a.	Russian
	2. Spain	b.	French
	3. Brazil	c.	Korean
	4. Russia	d.	Spanish
	5. France	e.	Portuguese

GRAMMAR CHECK

Contractions of be

Complete verb

Contraction

I'm from Mexico.

She's a teacher.

We're students.

They're from Mexico.

You're from China. **He's** my classmate.

It's my telephone number.

I am from Mexico. You are from China. He is my classmate. She is a teacher. It is my telephone number. We are students. They are from Mexico.

Check Point:

✓ Use contractions for questions, too. What is = What's

4	Pronunciation	Listen and repeat the contractions.
	l'm	<i>I'm</i> a teacher.
	You're	<i>You're</i> a student.
	He's	<i>He's</i> my classmate.
	She's	<i>She's</i> from Mexico.
	It's	It's my telephone number.
	We're	<i>We're</i> from Brazil.
	They're	<i>They're</i> students.

Write Complete the sentences with contractions or complete verbs.

_____She's_____ from Mexico. 1. She is from Mexico. _____ my classmates. 2. They are my classmates. 3. We are from China. _____ from China. 4. It is my native language. _____ my native language. _____ a student. 5. I am a student. 6. Alison _____ my teacher. She's my teacher. 7. We ______ from Iran. We're from Iran. 8. I ______ from Japan. I'm from Japan.

6 Group Practice Work with a large group or with the whole class. Walk around the room. Ask your classmates questions. Write in the chart.

Ask: What's your first name? Where are you from? What's your native language?

NAME	COUNTRY	NATIVE LANGUAGE
Jenny	Colombia	Spanish

Write Answer the questions about the student registration form.

STUDENT REGISTRATION FORM
LAST NAME: Hernandez
FIRST NAME: Carolina
ADDRESS: 875 Venice Ave.
CITY: Los Angeles STATE: CA ZIP CODE: 90291
теlephone: (310) 555-9876
NATIVE COUNTRY: Mexico NATIVE LANGUAGE: Spanish
· · · · · · · · · · · · · · · · · · ·

- 1. What's her last name? <u>Her last name is Hernandez.</u>
- 2. What's her street?
- 3. What's her telephone number?
- 4. What's her area code?_____
- 5. What's her native language? _____
- 6. What country is she from? _____

Game Time

Divide the class into teams of eight or ten students.

Student 1 from each team: Stand up and say your name and native country.

Student 1: My name is Carolina. I am from Mexico.

Student 2 from each team: Stand behind Student 1. Say his or her name and native country, and your name and native country.

Student 2: Her name is Carolina. She is from Mexico. My name is Monica. I am from Brazil.

Student 3 from each team: Stand behind Students 1 and 2. Tell their names and native countries, and your name and native country. Continue until the last student tells all the teammates' names and native countries.







My Classmates

Hello. I am Ping. My last name is Chang. I am from China. My English teacher is Alison Ryan. She is from New York. English is her native language. Carlos Garcia is one of my classmates. He is from El Salvador. Spanish is his native language. Marco and Carolina are from Mexico. Spanish is their native language, too. Han is from Vietnam, and Tanya is from Russia. My classmates are from ten different countries. How many different

countries are your classmates from?



- 1. What is Ping's last name? Ping's last name is Chang.
- 2. What is Alison's native language? _____
- 3. Where is Carlos from?
- 4. Where are Marco and Carolina from? _____
- 5. What is their native language? _____
- 6. How many countries are Ping's classmates from?_____
- 7. How many countries are your classmates from? _____

Listen Listen to the conversation. Write the missing information on the student registration form.

STUDENT REGISTRATION FORM						
NAME Vida						
FIRST	MIDDLE					
ADDRESS	Tree St. Apt.					
CITY Santa Mo	nica					
STATE CA ZII	DE <u>904</u>					
$\frac{\text{TELEPHONE}}{30}$						
COLOMBIC	NATIVE LANGUAGE					

4	Be	est Answ	er Bubble th	e correct answer	rs.	a	b	с	d
,	1.			My first name is c) his		\bigcirc	\bigcirc	\bigcirc	\bigcirc
	2.			a. Their native laı c) It	0 0 1	~	~	\bigcirc	\bigcirc
	3.		after D in the b) E	alphabet is c) I	d) F	\bigcirc	\bigcirc	\bigcirc	\bigcirc
	4.		code is b) 90291	c) 555-1212	d) 25	\bigcirc	\bigcirc	\bigcirc	\bigcirc
	5.			native language i c) His		\bigcirc	\bigcirc	\bigcirc	\bigcirc
	6.	Where is s a) She		from Mexico. c) She's	d) Her	\bigcirc	\bigcirc	\bigcirc	\bigcirc



5 Match Write the letter.

- <u>h</u> 1. A telephone number
- ____ 2. A last name
- **____ 3.** A city

- **b.** Portuguese
 - **c.** 818

- ____ 4. A zip code
- _____ **5.** A first name
- ____ 6. An address
- ____ **7.** A language
- _____ **8.** An area code

d. Monica

a. Los Angeles

- e. Silva
- f. 19033 Victory Blvd.
- **g.** 91303
- **h.** 555-4163

6 Write Write the missing information from Activity 5.



Write Write about your class.

My classmates are from ______ different countries. One of my

classmates is from _____. His name is _____. His native

language is _____. One of my classmates is from _____.

Her first name is _____. Her last name is _____.

_____ of my classmates are from _____. Their native

language is _____.

Write more sentences on a sheet of paper.

Word Help: Alphabetical order

Alphabetical order means to organize something by the alphabet.

These names are not in alphabetical order: Bob, Ping, Alison, Carlos. Now, they are in alphabetical order: <u>Alison</u>, <u>Bob</u>, <u>Carlos</u>, <u>Ping</u>.

Write these names in alphabetical order:

Carlos

Monica

Angela

Tanya

Teamwork Task Work in teams of four or five. Complete the chart about your teammates.

FIRST NAME (in alphabetical order)	PHONE NUMBER	NATIVE COUNTRY

I can			
 identify and write the letters of the alphabet. 	1	2	3
introduce myself.			3
• ask for and tell names.			3
• spell my name.	1	2	3
 identify and write numbers. 		2	3
• ask for and tell addresses.		2	3
 ask for and tell phone numbers. 	1	2	3
• ask for and tell native countries and languages.		2	3
• complete a registration form.		2	3
• identify and use the verb <i>be</i> .		2	3
 identify and use personal pronouns. 		2	3
 identify and use possessive adjectives. 		2	3

1 = not well 2 = OK 3 = very well



Write Write the missing words in the story. Use these words: am, is, are, My, Her, They, you, from, city, I'm.



Alison: Good morning, class. I (1) ____ your new teacher. (2) _____ name is Alison Ryan.



Ping: She (4) _____ my friend. (5) _____ name is Jenny. Alison: Hello, Jenny.



Ping: My name is Ping Chang. Alison: Nice to meet (3) _____, Ping.



Ping: (6) _____ are my friends, too. They (7) _____ from Mexico.



Alison: And where are you (8) _____, Ping? Ping: (9) _____ from China.



Jenny: Where are you from, Alison? Alison: I'm from New York, but Los Angeles is my (10) _____ now. I love LA!



Group Practice Work in groups of three. Practice the story. Student 1 is Alison. Student 2 is Ping. Student 3 is Jenny.